

## CANYON RIDGE® — garage doors —



17

Canyon Ridge<sup>®</sup> Carriage House 5-Layer Design 11; Shown Custom Painted with Clear Cypress Cladding, Clear Cypress Overlays and REC14 Window Design (Model CAN211CCREC14) Photography: Laurey W. Glenn 

modern durability with the timeless look of wood

Canyon Ridge<sup>®</sup> Louver Design 52; Shown in Walnut Finish with Louver Mahogany Cladding, Mahogany Overlays and REC13 Window Design (Model CAN252LMREC13)



## INTELLIGENT BEAUTY

Canyon Ridge<sup>®</sup> garage doors give you the best of both worlds — the luxurious look of authentic wood and the practical functionality of steel and composite materials.

Durable, low-maintenance steel with Intellicore<sup>®</sup> polyurethane insulation ensures your home is well-protected, warm and comfortable.

The composite cladding and overlays that make up the designs are molded from actual wood pieces for a truly realistic look and feel.

Choose from a wide range of design options, color finishes, hardware and windows to suit your style.



Canyon Ridge<sup>®</sup> Carriage House 5-Layer Design 13; Shown in Dark Finish with Mahogany Cladding, Mahogany Overlays and REC13 Window Design (Model CAN213MMREC13)

-

Id and

### CANYON RIDGE®

# CARRIAGE HOUSE

Inspired by coach houses of a bygone era, Canyon Ridge<sup>®</sup> Carriage House garage doors add character and charm to any style home — from traditional exteriors to modern farmhouses. Designed to look like genuine swing out carriage house doors, but built to suit the modern-day lifestyle with modern upward operation.

## CARRIAGE HOUSE 5-LAYER CONSTRUCTION

- 5-layer, faux-wood doors with Intellicore® polyurethane insulation. 20.4 R-value.
- Multiple door designs and window options. Many custom designs also available.
  See your Clopay Dealer for more information.
- Insulated glass options include clear, frosted, seeded, rain and obscure.
  See page 20 for specialty glass options.
- Attractive beveled edge, clip-in window grilles are removable for easy cleaning.
- Replaceable vinyl bottom weatherseal in a rust-resistant aluminum retainer helps seal out the elements.
- 10-ball nylon rollers for quiet operation.
- Heavy-duty 14 gauge steel hinges for long-lasting performance.
- Clopay's Safe-T-Bracket<sup>®</sup> prevents serious injury that could occur if the bottom bracket were removed with the garage door closed and under tension.
- Comes complete with spade lift handles and step plates. See page 21 for details.

Doors designs shown in Dark Finish with Clear Cypress cladding and Clear Cypress overlay. Design 01 does not have an overlay.







Design 22



Design 34







Door stain color will vary slightly within a door due to finishing process. Due to the printing process, above colors may vary. To request a color sample, visit <u>www.clopaydoor.com/requestcolorsamples</u>.



Color Blast<sup>®</sup> finish offers more than 1,500 Sherwin-Williams<sup>®</sup> color options to complement your home. Clopay's durable two-part paint system has been thoroughly tested and is backed by a five-year warranty.



Design 11



Design 23



Design 35



Design 12



Design 31



Design 36



Design 13



Design 32



Design 37



Design 21



Design 33



Design 38

### WINDOW/TOP SECTIONS



Window grilles are Clear Cypress texture. Windows not available on Designs 31, 32, 33, 34, 35, 36, 37 and 38. Standard windows available on the following widths only: 6'2", 8'0", 9'0", 10'0", 10'2", 12'0", 12'2", 13'6", 15'0", 15'2", 15'6", 15'8", 16'0", 16'2", 18'0", 18'2", 20'0", 20'2". Impact windows available on the following widths only: 8'0", 9'0", 10'0", 12'2", 16'2", 18'2". To view additional designs, windows and top sections available, please visit <u>www.clopaydoor.com</u>.

### MATERIAL DESIGN OPTIONS

COMPOSITE CLADDING MATERIALS







Pecky Cypress (P)

COMPOSITE OVERLAY MATERIALS





Clear Cypress (C)

Mahogany (M)

Note: Cladding and overlay material options may be mixed and matched.

Clear Cypress (C)

Mahogany (M)

## CARRIAGE HOUSE 4-LAYER CONSTRUCTION

- 4-layer, faux-wood doors with Intellicore<sup>®</sup> polyurethane insulation. 18.4 R-value.
- Multiple door designs and window options. Many custom designs also available.
  See your Clopay Dealer for more information.
- Insulated glass options include clear, frosted, seeded, rain and obscure. See page 20 for specialty glass options.
- Attractive beveled edge, clip-in window grilles are removable for easy cleaning.
- Replaceable vinyl bottom weatherseal in a rust-resistant aluminum retainer helps seal out the elements.
- = 10-ball nylon rollers for quiet operation.
- Heavy-duty 14 gauge steel hinges for long-lasting performance.
- Clopay's Safe-T-Bracket<sup>®</sup> prevents serious injury that could occur if the bottom bracket were removed with the garage door closed and under tension.
- Comes complete with spade lift handles and step plates.
  See page 21 for details.

All doors designs shown in Medium Finish with Clear Cypress overlay.





Calculated door section R-value is in accordance with DASMA TDS-163.



Color Blast<sup>®</sup> finish offers more than 1,500 Sherwin-Williams<sup>®</sup> color options to complement your home. Clopay's durable two-part paint system has been thoroughly tested and is backed by a five-year warranty.







Design 23



Design 35



Design 12



Design 31



Design 36



Design 13



Design 32



Design 37



Design 21



Design 33



Design 38



Design 22



Design 34

### WINDOW/TOP SECTIONS



Window grilles are Clear Cypress texture. Windows not available on Designs 31, 32, 33, 34, 35, 36, 37 and 38. Standard windows available on the following widths only: 6'2", 8'0", 9'0", 10'0", 10'2", 12'0", 12'2", 13'6", 15'0", 15'2", 15'6", 15'8", 16'0", 16'2", 18'0", 18'2", 20'0", 20'2". Impact windows available on the following widths only: 8'0", 9'0", 10'0", 12'2", 16'2", 18'2". To view additional designs, windows and top sections available, please visit <u>www.clopaydoor.com</u>.

### MATERIAL DESIGN OPTIONS

STEEL BASE DOOR MATERIALS



Ultra-Grain<sup>®</sup> Finish Clear Cypress or Solid Color Steel (N)

COMPOSITE OVERLAY MATERIALS



Mahogany (M)



Clear Cypress (C)

Composite cladding is not present on Carriage House 4-Layer doors.

Canyon Ridge<sup>®</sup> Louver Design 54; Shown in Black Finish with Louver Mahogany Cladding and Mahogany Overlays (Model CAN254LM)



# CANYON RIDGE®

Versatile and unique, the plantation shutter style Canyon Ridge Louver garage doors are a perfect complement to coastal beach homes or colonial estates. They can also be a standout piece on traditional exteriors or modern farmhouses. Whatever your style, these doors add wow factor to your home.

## OUVER GARAGE DOORS

- Faux-wood doors with Intellicore<sup>®</sup> polyurethane insulation. 18.4–20.4 R-value.
- Multiple door designs and window options. Many custom designs also available. See your Clopay Dealer for more information.
- Insulated glass options include clear, frosted, seeded, rain and obscure. See page 20 for specialty glass options.
- Attractive beveled edge, clip-in window grilles are removable for easy cleaning.
- Replaceable vinyl bottom weatherseal in a rust-resistant aluminum retainer helps seal out the elements.
- 10-ball nylon rollers for quiet operation.
- Heavy-duty 14 gauge steel hinges for long-lasting performance.
- Clopay's Safe-T-Bracket<sup>®</sup> prevents serious injury that could occur if the bottom bracket were removed with the garage door closed and under tension.
- Comes complete with spade lift handles and step plates. See page 21 for details.

Canyon Ridge<sup>®</sup> Louver Design 42; Shown in Black Finish with Louver Mahogany Cladding and Mahogany Overlays (Model CAN242LM)







Design 46



Design 54





### COLORS







Slate Finish



\*Dark Finish not available as a Base Steel color on Designs 41, 42, 43, 44, 45, 46 and 47. <sup>t</sup> Black and White Finish available only on Mahogany cladding and overlays

Walnut Finish

Two-tone doors are available. To see all available options go to: dis.clopay.com.

Primed (No Finish) White Finish<sup>†</sup>

Steel surfaces have woodgrain texture.

Doors can be ordered primed for those homeowners wishing to custom paint or stain their doors. Note: Primed solid steel base is a brown color. . Door stain color will vary slightly within a door due to finishing process. Due to the printing process, above colors may vary. To request a color sample, visit www.clopaydoor.com/requestcolorsamples



Color Blast<sup>®</sup> finish offers more than 1,500 Sherwin-Williams<sup>®</sup> color options to complement your home. Clopay's durable two-part paint system has been thoroughly tested and is backed by a five-year warranty.



Design 42



Design 47



Design 55



Design 43

Design 51



Design 44



Design 52



Design 45



Design 53



-----

### WINDOW/TOP SECTIONS



Window grilles are Mahogany texture. Windows available only on Louver Design 52. Standard windows available on the following widths only: 6'2", 8'0", 9'0", 10'0", 10'2", 12'0", 12'2", 13'6", 15'0", 15'2", 15'6", 15'8", 16'0", 16'2", 18'0", 18'2", 20'0", 20'2". Impact windows available on the following widths only: 8'0", 9'0", 10'0", 12'2", 16'2", 18'2".

### MATERIAL DESIGN OPTIONS

COMPOSITE CLADDING/BASE MATERIALS -



Louver Mahogany (L)



Ultra-Grain<sup>®</sup> Finish Clear Cypress or Solid Color Steel (N)

#### COMPOSITE OVERLAY MATERIALS





Mahogany (M)





Canyon Ridge<sup>®</sup> Modern Plank Design; Shown in Dark Finish with Mahogany Cladding and 35" × 6" Windows Down Right Side (from inside garage looking out) (Model CRM2M6)

# CANYON RIDGE®

Statement-making and sophisticated, Canyon Ridge Modern garage doors combine the interesting textures of wood with key elements of contemporary architecture: clean, horizontal lines with mid-century appeal, sleek windows and metallic accents.

## MODERN GARAGE DOORS

- Plank design: Faux-wood doors with Intellicore<sup>®</sup> polyurethane insulation.
  20.4 R-value.
- Metal Inlay design: Faux-wood doors with Intellicore<sup>®</sup> polyurethane insulation. 18.4 R-value.
- Full-View design: Faux-wood doors with Intellicore<sup>®</sup> polyurethane insulation.
  6.3 R-value.
- Multiple window configurations available for Plank doors.
  See your Clopay Dealer for more information.
- Many insulated glass options available including clear, frosted, rain and obscure. See page 20 for specialty glass options.
- Replaceable vinyl bottom weatherseal in a rust-resistant aluminum retainer helps seal out the elements.
- = 10-ball nylon rollers for quiet operation.
- Heavy-duty 14 gauge steel hinges for long-lasting performance.
- Clopay's Safe-T-Bracket<sup>®</sup> prevents serious injury that could occur if the bottom bracket were removed with the garage door closed and under tension.
- Comes complete with spade lift handles and step plates. Optional aluminum grip handles are also available. See page 21 for details.



Plank Design








all sections, all panels.





Metal (Aluminum) Inlay Design



**Full-View Design** 



Canyon Ridge® Modern Metal (Aluminum) Inlay Design; Shown in Walnut Finish with Mahogany Cladding (Model CRM2MAI)

### WINDOWS/PLANK CONFIGURATION OPTIONS



Note: Configurations are illustrated from outside garage. When ordering, window locations are identified from inside garage looking out. Please keep in mind to avoid windows ordered in incorrect location.

METAL (ALUMINUM) INLAY CLADDING

Clear Cypress (C)

14" × 6" Windows down right side



35" × 6" Windows in all panel locations


FULL-VIEW OVERLAY



# COLOR BLAST

Color Blast® finish offers more than 1,500 Sherwin-Williams® color options to complement your home. Clopay's durable two-part paint system has been thoroughly tested and is backed by a five-year warranty.

### MATERIAL DESIGN OPTIONS



COLORS

Walnut Finish



White Finish\* Primed (No Finish)

Mahogany (M)

\*Black and White Finish available only on Mahogany cladding and overlays.


Doors can be ordered primed for those homeowners wishing to custom paint or stain their doors. Door stain color will vary slightly within a door due to finishing process. Due to the printing process, above colors may vary. To request a color sample, visit www.clopaydoor.com/requestcolorsamples.

## specialty GLASS OPTIONS

Insulated windows are available in rectangular, square and arched designs. Insulated tempered glass is standard. Insulated frosted, seeded, obscure and rain glass is also available on select door models.

Attractive beveled edge, clip-in grilles are removable for easy cleaning.







Seeded\*

Obscure



Rain

\*Seeded is not available on Canyon Ridge® Modern window options. Additional charges for optional glass apply.

# decorative HARDWARF

**STANDARD** 



Spade Step Plate

Spade Lift Handles

Attractive black powder-coated grip handles and step plates are provided standard to further enhance the Canyon Ridge® design. Optional hardware, including handles, operable L-keylocks and strap hinges, is also available.

**OPTIONAL** 





Step Plate



Spear Strap Hinge\*



Colonial Lift Handles



Step Plate



Colonial Strap Hinge\*



Spade Strap Hinge\* Complements Standard Spade Lift Handles and Spade Step Plate



**Decorative Handles** with Keyholes



Ring Door Knocker



Escutcheon Plates



Aluminum Grip Handles (Modern)

\* Door may not open properly if installed near the top depending on opening dimensions and lift type. See your Clopay Dealer for more details. Aluminum Grip Handles are available in the following colors: Clear Aluminum (Anodized), Standard White (Painted), Bronze (Anodized), Black (Anodized) and Dark Bronze (Anodized).

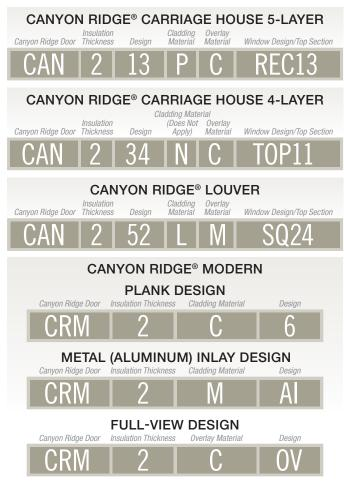


# the perfect Complement to any home

))

### DESIGNING YOUR DOOR

Use the information below to select the appropriate model number.



### ORDERING CODE KEY TERMS:

2 = 2" Polyurethane Insulation P = Pecky Cypress C = Clear Cypress L = Louver Mahogany M = Mahogany N = No Cladding

### DESIGN CONSIDERATIONS

- Two-tone color options available.
  To see all available options go to: <u>dis.clopay.com</u>.
- Custom designs available. See your Clopay Dealer for more information. To see all standard available options go to: <u>dis.clopay.com</u>.
- Product complies with 2015 IECC air infiltration requirement of 0.40 cfm/ft<sup>2</sup> or less (IECC, Section C402.5.2).
- WindCode<sup>®</sup> product available to meet wind load related building code requirements. More information at: <u>www.clopaydoor.com/residential/windcode-residential-information</u>.
- Canyon Ridge<sup>®</sup> garage doors are not applicable for new construction in California areas designated as "Fire Hazard Severity Zones".

### FINISHING AND CARE

Proper care and maintenance are imperative for long-term performance and appearance of Canyon Ridge<sup>®</sup> garage doors. Periodic inspection and maintenance of the composite cladding and overlays are required. Minor expansion and contraction is normal for exterior building materials exposed to direct sunlight and is not considered a defect. Complete finishing and maintenance instructions are provided with the door and are also available from your Clopay Dealer or online at <u>www.clopaydoor.com</u>.

### ENVIRONMENTAL ASSURANCE

Clopay doors are compliant with environmental laws and regulations. Clopay doors do not contain HFCs. All Clopay doors are compliant with:

- California SB 1013
- New Jersey A-5583/S-3919 Greenhouse Gas Bill
- Washington HB 1112 Hydrofluorocarbon Greenhouse Gas Emissions
- Canadian regulations amending the ozone-depleting substances and halocarbon alternatives regulations



Visit <u>clopaydoor.com</u> or call **1-800-2CLOPAY (225-6729)** for more information on Clopay, America's Favorite Garage Doors.



©2021 Clopay Corporation. All rights reserved. RSDR-CANYONRIDGEBR-20 REV0721

