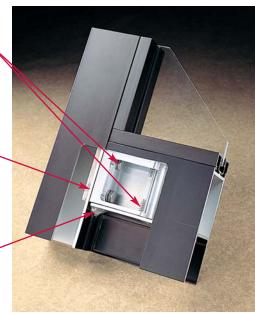
Standard Entrances



Mechanically Fastened Shear Block

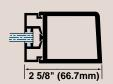
Heavy Duty Backup Plate

> Welded Corner Connection



Vistawall offers standard narrow, medium and wide stile entrances to meet a wide range of traffic requirments. All standard Vistawall entrances (3'-0" wide) are ADA compliant and have built-in features that include:

- Maximum security hook bolt locks
- 1" diameter push/pulls
- Adjustable astragal with dual weathering on pairs of doors
- Mechanically fastened shear blocks and welded corner construction



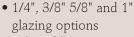
Series 212 - Narrow Stile

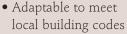
-----4 1/4" (107.9 mm)----Series 375 – Medium Stile

• Adaptable to virtually all hardware


• 4" to 10" one piece bottom rail options

Glass stops with bulb gaskets





• Limited lifetime warranty



Vistawall entrances are durable and virtually maintenance free.
Vistawall also offers a com-

plete line of custom, specialty and all glass entrances. For more information on how Vistawall can meet or exceed your design ideas, call your local sales representative or contact the customer service department in Terrell, Texas.

Vistawall locations:

Atlanta, GA
Chicago, IL
Cincinnati, OH
Cleveland, OH
Dallas, TX
Denver, CO
Detroit, MI
Chicago, IL
Los Angeles, CA
Minneapolis, MN
Modesto, CA
Newnan, GA
Sacramento, CA
Sarrancisco, CA


Seattle, WA
St. Louis, MO
Tampa, FL
Terrell, TX
Warwick, RI
Washington, DC

VISTAWALL ARCHITECTURAL PRODUCTS

Headquarters

P.O. Box 629, Terrell, TX 75160 972-551-6100 www.vistawall.com

VISTAWALL



THE VISTAWALL GROUP
A BLUESCOPE STEEL COMPANY







